

e-mail: door@anemostat.com • website: www.anemostat.com

INDEX

FOR

GLASS AND GLAZING MATERIALS

DETAIL DRAWING

MODEL	DESCRIPTION	DATE PRINTED	<u>PAGE</u>
SAFE-Wire® Glass	1/4" Fire, Impact/Safety Rated with Safety Film	March 2012	1
Wire Glass	1/4" Fire Rated	March 2012	2
Inspection Standards for Filr	ned Glazing	January 2015	3
Cleaning Instructions for Fire	eLite & SAFE-Wire	July 2011	4
FAQ	FireLite Products	January 2015	5
FireLite Plus®	5/16" clear, Fire, Impact/Safety Rated	March 2012	6
FireLite® NT	\dots 3/16" clear, Fire, Impact/Safety Rated with Safety F	ilmMarch 2012	7
FireLite® IGU	1" Insulated Unit, Fire, Impact/Safety Rated	March 2016	8
FireLite®	3/16" clear Fire Rated	March 2012	9
FireSAFE 20™	1/4" clear, Fire, Impact/Safety - 20 Min	May 2012	10
Fireglass 20®	1/4" clear, Fire, Impact/Safety - 20 Min	January 2015	11
FAQ	Pyrostop	January 2015	12
Pyrostop®	clear, Fire, Impact/Safety Rated	January 2013	13
Tempered Glass	1/4" Impact/Safety Rated	March 2012	14
Tempered IGU	1" Insulated Unit, Impact/Safety Rated	January 2015	15
Laminated IGU	1" Insulated Unit, Impact/Safety Rated	January 2015	16
X-Ray Glass	Radiation Protective Lead Glass	March 2012	17
Lexan MR-10® Sheet	1/8", 1/4", 3/8", 1/2" Polycarbonate	March 2012	18
MP-750	3/4" LEXGARD® Laminate	March 2012	19
MP-1000	1" LEXGARD® Laminate	March 2012	20
SP-1250	1 5/16" LEXGARD® Laminate	August 2014	21
Cleaning Instructions for Lea	kan	July 2011	22
Glazing Tape	1/32", 1/16", 1/8", 1/4" Fire Rated	August 2014	23



e-mail: door@anemostat.com • website: www.anemostat.com

SAFE-Wire®

1/4" (6mm)

WITH SURFACE APPLIED FILM (Fire & Impact/Safety Rated)

FIRE RATED BY
UNDERWRITERS'
LABORATORIES



3/4" (19mm)

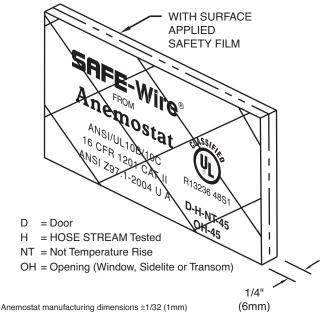
Diamond Pattern

CATEGORY II IMPACT/SAFETY RATED ANSI Z97.1 2004 U A

DETAIL DRAWING

FIRE & SAFETY RATED

MEETS CURRENT IBC CODE REQUIREMENTS

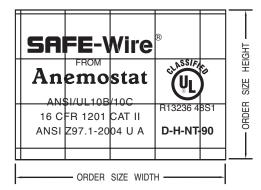


Actual dimensions are nominal and may vary based on component manufacturers tolerances.

Anemostat Ansi/UL108/10C 16 CFR 1201 CAT II ANSI Z97.1-2004 D A ORDER SIZE WIDTH

1/2" (13mm) Square (Georgian)

Pattern



OPTIONAL FEATURES

SIZES: Customized glass sizes to fit most any shape vision frame.

FIRE RATINGS (w/ U.L. classification marking) Positive Pressure

- * 20 MINUTE: Approved listing at 2994 sq.in. (1.932 m²) visible lite.
- 45 MINUTE: Approved listing at 1296 sq.in. (0.836 m²) visible lite.
- 60/90 MINUTE: Approved listing at 100 sq.in. (0.065 m²) visible lite.
- NOTE: Labeled sizes over 1296 sq.in. (0.836 m²) are available providing installation application is appropriately fire rated.

IMPACT / SAFETY RATINGS

- Meets ANSI Z97.1-2004 U A and CPSC 16CFR-1201.
 - Category I up to 9 sq. ft. (0.837 m²)
 - Category II over 9 sq. ft. (0.837 m²)

SOUND RATINGS with LoPro-STC

- LoPro-STC with SAFE-Wire:* STC 38
- TESTED SIZE: 24" X 36" (610mm x 914mm) CUTOUT / ASSEMBLY
- TESTED IN ACCORDANCE WITH: ASTM É90-09 and ASTM E2235-04.
 STC measurements determined in accordance with ASTM E413-04.
 Testing conducted at Western Electro Acoustic Laboratory, Santa Clarita, CA.
- * Fire Rated

STANDARD PRODUCT FEATURES

- * MATERIAL: 1/4" (6mm) Polished wire glass with surface applied safety film.
- FINISH: Clear with 3/4" x 3/4" (19mm x 19mm) diamond, or 1/2" x 1/2" (13mm x 13mm) square wire pattern.
- INSTALLATION: SAFE-Wire shall be glazed into the appropriate fire rated framing with GT-18, 1/8" (3.2mm) fire rated glazing tape (supplied loose), to both sides of glass.
- CLASSIFICATION MARKINGS: Each piece of cut to size 1/4" (6mm)
 SAFE-Wire glass is permanently etched with the listing mark of U.L., in accordance with standards set forth by N.F.P.A 80 revised.
- USES: SAFE-Wire glass is a fire and impact/safety rated glazing material, composed of polished wire glass and a special clear surface applied safety film. It carries a listing for use in INTERIOR Doors, Sidelites, Transoms and Borrowed Lites with fire ratings from 20 minutes to 90 minutes.
- NOTE: Film is applied to one side of SAFE-Wire only. However, Fire Rating is not dependent on which way film faces in interior applications.
- Occasional process marks or small occlusions may occur due to the filming
 method employed in manufacturing this product. However, this does not affect
 the fire/safety performance or general vision area of the glazing and should not
 be a cause for rejection. Please refer to our Quality Specifications & Inspection
 Guidelines for Filmed Glazing for additional information (page 3).
- IMPORTANT: Interpretation of building and fire codes may vary. Consult with the local authority having jurisdiction in your area, to determine appropriate standards.

Job Name & Location Submitted by



4958 Stout Dr. #119, San Antonio, TX 78219 PH: 210.662.6300 • FAX: 210.662.2828

e-mail: door@anemostat.com • website: www.anemostat.com

WIRE GLASS

1/4" (6mm)

NOT SAFETY RATED



FIRE RATINGS



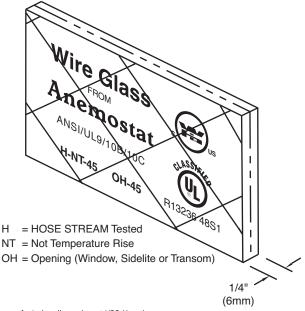
UNDERWRITERS'
LABORATORIES

DETAIL DRAWING

NON

IMPACT/SAFETY RATED PRODUCT

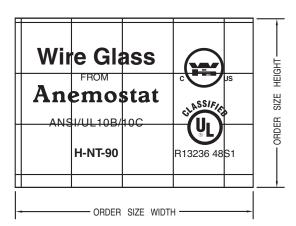
(Does Not Meet CPSC Cat I, Cat II or ANSI-Z97.1-2004 Impact Standards required by Current IBC Codes)



Anemostat manufacturing dimensions ±1/32 (1mm) Actual dimensions are nominal and may vary based on component manufacturers tolerances.

Wire Glass FROM Anemostat ANSI/UL10Bx10C H-NT-90 R13236-48S1

3/4" (19mm) Diamond Pattern



1/2" (13mm) Square Pattern

OPTIONAL FEATURES

SIZES: Customized glass sizes to fit most any shape.

FIRE RATINGS (w/ U.L. & W.H.I. classification markings) Positive Pressure

- 20 MINUTE: Approved listing at 2994 sq.in. (1.932 m²) visible lite
- 45 MINUTE: Approved listing at 1296 sq.in. (0.836 m²) visible lite
- 60/90 MINUTE: Approved listing at 100 sq.in. (0.065 m²) visible lite
- PLEASE NOTE: On visible lite sizes larger than 1296 sq. in. (0.836 m²) on 20/45 min. and 100 sq. in. (0.065 m²) on 60/90 min., please consult with your Manufacturer's procedures, for their maximum glass size tested.
- IMPORTANT: Interpretation of building and fire codes may vary.
 Consult with the local authority having jurisdiction in your area, to determine appropriate standards.

STANDARD PRODUCT FEATURES

- MATERIAL: 1/4" (6mm) Polished wire glass.
- FINISH: Clear with 3/4" x 3/4" (19mm x 19mm) diamond wire pattern or Clear with 1/2" x 1/2" (13mm x 13mm) square wire pattern.
- INSTALLATION: Wire Glass shall be glazed into the appropriate fire rated framing with GT-18, 1/8" (3.2mm) fire rated glazing tape (supplied loose) applied to both sides of the glass.
- CLASSIFICATION MARKINGS: Each piece of cut to size

 1/4" (6mm) wire glass is permanently
 etched with the listing mark of
 U.L. and W.H.I., in accordance
 with standards set forth by
 N.F.P.A 80 revised.
- USES: In applications requiring a fire rating in a transom, wall or borrowed lite, and no safety rating is required.

Job Name & Location	Submitted by



e-mail: door@anemostat.com • website: www.anemostat.com

QUALITY SPECIFICATIONS & INSPECTION STANDARDS FOR

SAFE-Wire®

FireLite® NT

FILMED GLAZING

DETAIL DRAWING

Applied film on flat glass surfaces is not expected to have the same level of visual quality as standard float glass. Inspect glass from a distance of 10ft (3.1m) at a 90 degree viewing angle to the specimen. Inspection should be carried out in natural daylight and not in direct sunlight. The normal vision area does not include the 2" (51mm) wide band around the perimeter of the unit.

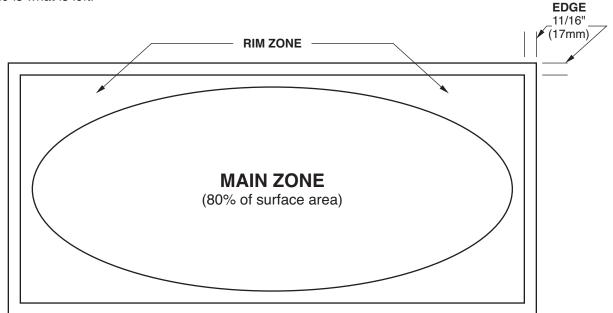
If a pinhole is readily apparent, the following criteria apply:

- Pinholes larger than 1/16" (1.6mm) in diameter are not allowed in 80 percent of the glass area.
- Pinholes larger than 1/8" (3.2mm) are not allowed in the outer 20 percent of the glass area.
- No more than two readily apparent blemishes are allowed in a 3" (76mm) diameter circle and no more than five readily apparent blemishes are allowed in a 12" (305mm) diameter circle.

If a scratch is readily apparent, the following criteria apply:

- Scratches up to 2" (51mm) are allowed in 80 percent of the central glass area.
- Scratches up to 3" (76mm) are allowed in the outer area.
- · Concentrated scratches or abraded areas are not allowed.

When inspecting glass, the surface of the glass should be divided into three zones. The edge is the area from the edge to 11/16" (17mm) in. The Main zone is an oval in the center of the glass comprising 80% of the glass surface. The Rim zone is what is left.



When inspecting a piece of glass you should be standing 10 feet (3.1m) from the surface of the glass and at a 90 degree angle perpendicular to the glass surface. (Inspection Guidelines Similar to ASTM Standard C 1376)

Job Name & Location	Submitted by



e-mail: door@anemostat.com • website: www.anemostat.com

CARE AND CLEANING INSTRUCTIONS FOR

FireLite® PRODUCTS

and

SAFE-Wire®

Maintenance and Cleaning Instructions for FireLite® Products

To maintain aesthetics, it is important to clean the glass during and after construction. For routine cleaning, use a soft, clean, grit-free cloth and a mild soap, detergent, or non abrasive window cleaning solution.

Rinse immediately with clean water and remove any excess water from the glass surface with a squeegee. Do not allow any metal or hard parts of the cleaning equipment to contact the glass surface.

Care and Cleaning Instructions for FireLite® NT and SAFE-Wire® (surface applied film) Products

- 1. Care must be taken not to scratch the film.
- 2. Do not use bristle brushes or abrasive cleaning materials.
- 3. Cleaning methods used should be similar to those used on Plexiglas.
- 4. A soft cloth or clean synthetic sponge is recommended for washing. Do not use the same towel or sponge for wiping sills or frames.
- 5. A squeegee of 70-85 durometer hardness is recommended for removal of wash water and dirt from the film.
- 6. Do not apply heavy pressure in any cleaning operation.
- Do not leave the film wet.
- 8. Make sure you use a different sponge, cleaning cloth, and water bucket for the outside and the inside of the windows.
- 9. A little extra detergent for cleaning the film side will make using the squeegee easier.

Failure to comply with these care and cleaning guidelines may result in loss of warranty

e-mail: door@anemostat.com • website: www.anemostat.com

FREQUENTLY ASKED QUESTIONS

FireLite® PRODUCTS

What is it?

FireLite is a fire-rated glazing material which is different from ordinary window glass in that it is classified as a true ceramic. Because ceramic is resistant to high temperatures. FireLite is ideal for use in fire-rated doors and windows. Since FireLite looks and feels like ordinary glass, we often refer to it as "glass" or "glazing" to avoid confusion.

Why ceramic?

Ceramic is particularly well-suited for fire-rated applications because, unlike ordinary window glass, ceramic has a very low coefficient of thermal expansion. Just like steel and almost any other material used in building construction today, ordinary glass expands dramatically when subjected to the high temperatures inherent in a structural fire. This high level of expansion causes ordinary glass to break at a relatively low temperature of approximately 250° F (121° C). As a point of comparison, FireLite maintains its stability even in extreme conditions where temperatures may exceed 1800° F (982° C).

This low coefficient of expansion is also required for the glass to withstand thermal shock. Thermal shock occurs when hot glass is subjected to the rapid cooling effects of a sprinkler system or fire hose. The "shock" of the rapid change of expansion causes the glass to shatter, sometimes explosively. Because of the pervasive use of automatic sprinklers for fire suppression, and because fire fighters use fire hoses to attack a fire, the ability to withstand thermal shock is critical for fire-rated glazing. Stating that a fire-rated glazing product can withstand thermal shock is to say that it passed what is known as the hose stream test. As a point of clarification, fire-rated glass is required by US building codes and test standards to pass the hose stream test for use in all applications which require a fire rating of 45 minutes or higher. Beware of products that state that they can "withstand thermal shock from sprinklers" but then say that they "have not passed the hose stream test." There is no meaningful middle ground: Either a product does pass the hose stream test or it does not. Remember, if a product does not pass the hose stream test, then it may shatter or explode when hit by water, thus leaving no protection against the transfer of fire and deadly smoke. (Note: in Canada, all fire-rated glazing must pass the hose stream test.)

Does it have a tint?

A common question concerning FireLite is whether or not the product has any perceptible color. Due to the fact that ceramic is comprised of different basic ingredients than those used in the fabrication of ordinary window glass, FireLite appears to have a slight auburn tint, versus the blue or green hue commonly associated with window glass. In the case of window glass, the blue or green color tends to disappear once the glass is installed in a frame and light no longer refracts directly through the edge of the glass lite. This phenomenon is also true of FireLite, which tends to possess a neutral color once installed in a door or window frame.

What's the difference between Premium and Standard Grade FireLite?

"Premium Grade" FireLite is polished on both surfaces so that it is very nearly distortion free. "Standard Grade" FireLite is not polished, and therefore does have some slight, visible distortion. For applications where such distortion could be a concern, we strongly recommend obtaining samples prior to

In 2010, FireLite® improved the color and clarity of the "Standard Grade" product, to the point that it is nearly indistinguishable from the "Premium Grade".

What's the difference between FireLite NT and FireLite Plus?

FireLite NT and FireLite Plus are the members of the FireLite family that meet all safety impact requirements (ANSI z97.1 2004 U A, CPSC 16 CFR 1201 Categories I and II) required for glazing applications in or near a door or near the floor. (Learn more about these safety impact test standards here.)

FireLite NT meets all safety impact requirement via a film applied to one side of the glass. FireLite NT is available in both Premium and Standard Grades.

FireLite Plus meets all safety impact requirements by laminating two pieces of FireLite together. FireLite Plus can be made from Premium or Standard Grade FireLite in its make-up. Also note that the laminate for FireLite Plus is a very special, fire-rated laminate. (Typical laminates are oil-based and are highly flammable.)

FireLite NT can be a more economical choice than FireLite Plus when addressing the need for fire-rated and safety impact-rated glazing. However, for high traffic areas or for areas prone to abuse (such as many applications in K-12 schools) FireLite NT (or any filmed product) may not be the best choice due to the exposed film that, while not obviously visible or soft, can be damaged by a errantly pushed cart or "determined" teenager. For such applications, the extra up-front cost of FireLite Plus may be easily justified compared to the cost of maintaining a filmed product over an extended period of time. Indeed, FireLite Plus is a much more common choice than FireLite NT for our customers when addressing glazing applications in K-12 schools.

Note that FireLite cannot be tempered. Tempering is a process of applying heat (typically) to glass, taking advantage of the coefficient of expansion, to strengthen the glass. As discussed above, FireLite's physical properties don't change when heated, hence the need for different methods than tempering for strengthening the glass to meet safety impact standards.

May FireLite be cut?

FireLite can be cut much like ordinary glass. A self-lubricating, sharp cutter (Toyo brand) is recommended. FireLite NT should be scored on the non-film side. The film may then be cut with a razor blade. FireLite Plus must be scored on both sides, the laminate then heated by a torch and cut with a razor blade.

Care should be taken not to cut off the permanently etched FireLite NT or FireLite Plus logo with fire-rating and listing information as this logo certifies to the Authority Having Jurisdiction that this product is acceptable.

May FireLite be sand-blasted or etched?

FireLite may be sand-blasted or lightly etched without voiding the fire-rating or warranty.

What is Obscure FireLite?

Obscure FireLite is FireLite that has been treated at the factory for an obscure finish. The finish resembles that of a shower door.

Does FireLite get thicker according to fire-rating?

No, FireLite does not get thicker as fire-ratings increase. It is always either 3/16" (5mm) thick (FireLite, FireLite NT) or 5/16" (8mm) thick (FireLite Plus). This makes FireLite an excellent choice for replacement of wired glass (typically 1/4" thick) since the nearly identical thicknesses will allow the existing fire-rated frames to be retained.

Other Questions?

Check our Technical Data Sheets, e-mail: door@anemostat.com or call 310-835-7500. We're here to help!

TECHNICAL DATA **Anemostat** oor Products

4958 Stout Dr. #119, San Antonio, TX 78219 PH: 210.662.6300 • FAX: 210.662.2828

e-mail: door@anemostat.com • website: www.anemostat.com

FireLite® Plus

5/16" (8mm) CLEAR

(Fire & Impact/Safety Rated)

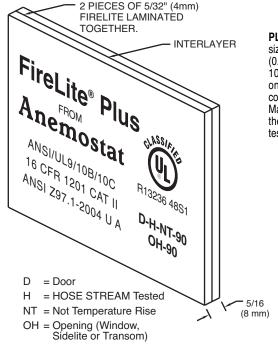
FIRE RATED BY UNDERWRITERS' **LABORATORIES**



B.S. or B.S.-EN **British Standard**

CATEGORY II IMPACT/SAFETY RATED ANSI Z97.1 2004 U A

DETAIL DRAWING



PLEASE NOTE: On visible lite sizes larger than 1296 sq. in. (0.836 m²) on 20/45 min. and sq. in. (0.065 m²) on 60/90/180 min., please consult with your Door / Frame Manufacturer's procedures, for their maximum glass size tested.

FireLite® Plus HEIGHT FROM Anemostat SIZE R13236 48S1 ANSI/UL9/10B/10C 16 CFR 1201 CAT II **D-H-NT-90 OH-90** ANSI Z97.1-2004 U A

ORDER SIZE WIDTH

NOTE: Although recommended for use with LoPro metal vision frame and 1/32" (1mm), GT-132 Anemostat glazing tape (furnished loose), due to very tight tolerances, care must be taken to not over tighten vision frame screws that can cause cracking of the glass during installation.

STANDARD PRODUCT FEATURES

Anemostat manufacturing dimensions ±1/32 (1mm) Actual dimensions are nominal and may vary based on component manufacturers tolerance

- MATERIAL: 2 pieces of PREMIUM or STANDARD FireLite clear ceramic laminated together with an interlayer for an overall 5/16" (8 mm) dimension.
- INSTALLATION: FireLite Plus shall be glazed into the appropriate fire-rated framing with 1/32" (1mm) fire-rated glazing tape, (supplied loose) to both sides of glass.
- **CLASSIFICATION MARKINGS:** Each piece of cut to size Clear FireLite Plus is permanently etched with the listing mark of U.L. in accordance with standards set forth by N.F.P.A. - 80 Revised.
- USES: FireLite Plus is a fire-rated and impact/safety rated glazing material. It carries listings for use in doors, sidelites, transoms and borrowed lites with fire rated requirements ranging from 20 minutes to 3 hours. May be lightly sandblasted/etched one side without affecting fire rating

SOUND RATINGS with LoPro-STC

- LoPro-STC with FireLite Plus:* STC 38
- TESTED SIZE: 24" X 36" (610mm x 914mm) CUTOUT / ASSEMBLY
- TESTED IN ACCORDANCE WITH: ASTM E90-09 and ASTM E2235-04. STC measurements determined in accordance with ASTM E413-04. Testing conducted at Western Electro - Acoustic Laboratory, Santa Clarita, CA.
- * Fire Rated

IMPACT / SAFETY RATINGS

- Meets ANSI Z97.1-2004 U A and CPSC 16CFR-1201 (Cat. I and II)
- **IMPORTANT:** Interpretation of building and fire codes may vary. Consult with the local authority having jurisdiction in your area, to determine appropriate standards.

FIRE RATINGS (w/ U.L. classification markings) Positive Pressure

Listed and labeled by Underwriters Laboratories, Inc.® Test report numbers for labeled fire-rated assemblies include: UL File No. R13377. All above tests performed in accordance with ASTM E-152, ASTM E-163, NFPA 252, NFPA 257, UL-9, UL-10B, UL-10C, UBC 43.2, UBC 43.4, UBC 7.2-97, UBC 7.4-97, CSFM 43.7, CAN4 S-104 and CAN4 S-106.

DOORS

- 20/45/60 MINUTE: Approved listing at 3204 sq. in. (2.067 m²) visible lite. max. width 36" (914mm), max. height 89" (2261mm).
- 90* MINUTE: Approved listing at 2034 sq. in. (1.31 m²) visible lite. max. width 36" (914mm), max. height 56 1/2" (1435mm).
- 60**/90** MINUTE: Approved listing at 100 sq. in. (0.065 m²) visible lite. max. width 12" (305mm), max. height 33" (838mm).
- 3 HOUR: Approved listing at 100 sq. in. (0.065 m²) visible lite. max. width 12" (305mm), max. height 33" (838mm).

*Non Temperature Rise Door ** Temperature Rise Door

OTHER THAN DOORS (TRANSOMS, SIDELITES and BORROWED LITES)

- 20/45 MINUTE: Approved listing at 3325 sq. in. (2.145 m²) visible lite. max. width 95" (2413mm), max. height 95" (2413mm).
- 60 MINUTE: Approved listing at 3325 sq. in. (2.145 m²) visible lite. max. width 95" (2413mm), max. height 95" (2413mm).
- 90 MINUTE: Approved listing at 2627 sq. in. (1.695 m²) visible lite. max. width 56-1/2" (1435mm), max. height 56-1/2" (1435mm).

BS 476.22 - British Timber Doors - 30 / 60 min. BS-EN-1634 - British Steel Doors - 240 min.

Job Name & Location	Submitted by



e-mail: door@anemostat.com • website: www.anemostat.com

FireLite® NT

3/16" (5mm) CLEAR

WITH SAFETY FILM (Fire & Impact/Safety Rated)



Sound Transmission

CATEGORY II IMPACT/SAFETY RATED ANSI Z97.1 2004 U A

OH-90

DETAIL DRAWING



PLEASE NOTE: On visible lite sizes larger than 1296 sq. in. (0.836 m²) on 20/45 min. and 100 sq. in. (0.065 m²) on 60/90/180 min., please consult with your Door / Frame Manufacturer's procedures, for their maximum glass size tested.

FireLite® NT
FROM
Anemostat

ANSI/UL9/10B/10C
16 CFR 1201 CAT II

P-H-NT-90

ORDER SIZE WIDTH

STANDARD PRODUCT FEATURES

- MATERIAL: 3/16" (5 mm overall) Clear Glass Ceramic with Surface-Applied Safety Film.
- FINISH: Clear available in: STANDARD (non-polished surfaces)
 PREMIUM - (polished surfaces)
 OBSCURE (patterned) available in standard only.
- ' APPROX. VISIBLE TRANSMISSION: 88%
- INSTALLATION: FireLite NT shall be glazed into the appropriate fire-rated framing with the film side to the building interior. Installation shall be with 1/8" (3.2mm) fire-rated glazing tape, (supplied loose) to both sides of glass.
- CLASSIFICATION MARKINGS: Each piece of cut to size Clear FireLite NT is permanently etched with the listing mark of U.L. in accordance with standards set forth by N.F.P.A. - 80 Revised.
- USES: FireLite NT carries listings for use in door, sidelites, transoms and borrowed lites with fire rating requirements ranging from 20 minutes to 3 hours. May be lightly sandblasted/etched one side without affecting fire rating.
- NOTE: Film is applied to one side of FireLite NT only. However, Fire Rating is not dependent on which way film faces in interior applications
- Occasional process marks or small occlusions may occur due to the filming method employed in manufacturing this product. However, this does not affect the fire/safety performance or general vision area of the glazing and should not be a cause for rejection. Please refer to our Quality Specifications & Inspection Guidelines for Filmed Glazing for additional information (page 3).

IMPACT / SAFETY RATINGS

- Meet ANSI Z97.1-2004 U A and CPSC 16CFR-1201 (Cat. I and II).
- IMPORTANT: Interpretation of building and fire codes may vary. Consult with the local authority having jurisdiction in your area, to determine appropriate standards.

FIRE RATINGS (w/ U.L. classification markings) Positive Pressure

ANSI Z97.1-2004 U A

WITH SURFACE APPLIED SAFETY FILM

 Listed by Underwriters Laboratories, Inc.® Test report number for labeled fire-rated assemblies is: UL File No. R13377. Tests performed in accordance with ASTM E-152, ASTM E-163, NFPA 252, UL-9, UL-10B, UL-10C, UBC 43.2, UBC 43.4, UBC 7.2-97, UBC 7.4-97, CSFM 43.7, CAN4 S-104 and CAN4 S-106.

DOORS

- 20/45/60 MINUTE: Approved listing at 3204 sq. in. (2.067 m²) visible lite. max. width 36" (914mm), max. height 89" (2261mm).
- 90* MINUTE: Approved listing at 2034 sq. in. (1.312 m²) visible lite. max. width 36" (914mm), max. height 56 1/2" (1435mm).
- 60**/90** MINUTE: Approved listing at 100 sq. in. (0.065 m²) visible lite.
 max. width 12" (305mm), max. height 33" (838mm).
- 3 HOUR: Approved listing at 100 sq. in. (0.065 m²) visible lite. max. width 12" (305mm), max. height 33" (838mm).

*Non Temperature Rise Door. ** Temperature Rise Door

OTHER THAN DOORS (TRANSOMS, SIDELITES and BORROWED LITES)

- 20/45 MINUTE: Approved listing at 3325 sq. in. (2.145 m²) visible lite. max. width 95" (2413mm), max. height 95" (2413mm).
- 60 MINUTE: Approved listing at 3325 sq. in. (2.145 m²) visible lite. max. width 95"(2413mm), max. height 95" (2413mm).
- 90 MINUTE: Approved listing at 2627 sq. in. (1.694 m²) visible lite.
 max. width 56-1/2" (1435mm), max. height 56-1/2" (1435mm).

BS 476.22 - British Timber Doors - 30 / 60 min. BS-EN-1634 - British Steel Doors - 240 min.

SOUND RATINGS with LoPro-STC

- LoPro-STC with FireLite NT (Fire Rated): STC 35
- TESTED SIZE: 24" X 36" (610mm x 914mm) CUTOUT / ASSEMBLY
- TESTED IN ACCORDANCE WITH: ASTM É90-09 and ASTM E2235-04.
 STC measurements determined in accordance with ASTM E413-04.
 Testing conducted at Western Electro Acoustic Laboratory, Santa Clarita, CA.

Job Name & Location	Submitted by

TECHNICAL DATA **Anemostat** oor Products

4958 Stout Dr. #119, San Antonio, TX 78219 PH: 210.662.6300 • FAX: 210.662.2828

e-mail: door@anemostat.com • website: www.anemostat.com

FireLite® IGU

15/16" (24mm) OR 1" (25mm) INSULATED

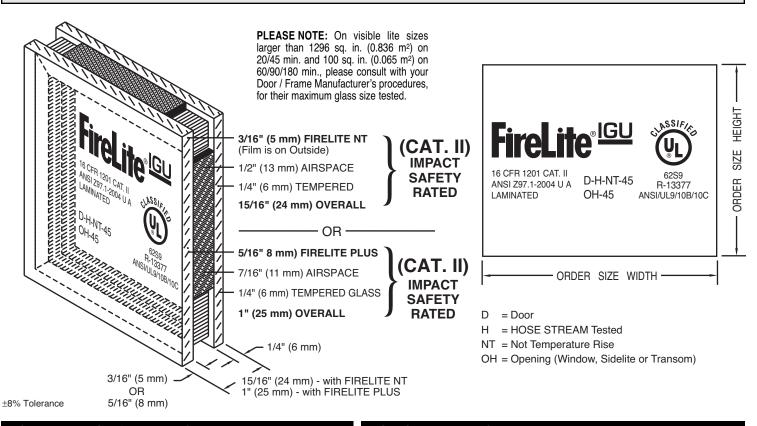
(Fire & Impact/Safety Rated)





CATEGORY II IMPACT/SAFETY RATED ANSI Z97.1 2004 U A

DETAIL DRAWING



STANDARD PRODUCT FEATURES

- MATERIAL: 3/16" (5 mm) FireLite NT / 1/2" (13 mm) Airspace / 1/4" (6 mm) Tempered **or** 5/16" (8 mm) FireLite Plus / 7/16" (11 mm) Airspace / 1/4" (6 mm) Tempered Glass.
- USES: For exterior application where energy codes require an insulated unit and for interior applications for special needs (such as sound reduction).
- INSTALLATION: FireLite IGU shall be glazed into the appropriate fire-rated framing with the film side to the building interior. Installation shall be with 1/16" (1.6mm) fire-rated glazing tape, (supplied loose) to both sides of glass.

SOUND RATINGS with LoPro-STC

- LoPro-STC with FireLite Plus IGU:* STC 42
- TESTED SIZE: 24" X 36" (610 X 914mm) CUTOUT / ASSEMBLY
- TESTED IN ACCORDANCE WITH: ASTM E90-09 and ASTM E2235-04. STC measurements determined in accordance with ASTM E413-04. Testing conducted at Western Electro - Acoustic Laboratory, Santa Clarita, CA.
- * Fire Rated
- IMPORTANT: Interpretation of building fire codes may vary. Consult with the local authority having juridiction in your area, to determine appropriate standards.

OPTIONAL FEATURES

Available incorporating a variety of Glass Products:

- Tinted. Art Glass.
 - Reflective One-Way Mirror. Low E. Obscure.
- May be lightly sandblasted or etched on one side without affecting fire rating

FIRE RATINGS (with U.L. classification markings) Positive Pressure

DOORS

- 20/45/60* MINUTE: Approved listing at 3204 sq. in. (2.067 m²) visible lite. max. width 36" (914mm), max. height 89" (2261mm)
- 90* MINUTE: Approved listing at 2034 sq. in. (1.31 m²) visible lite. max. width 36" (914mm), max. height 56 1/2" (1435mm)
- 60**/90**MINUTE: Approved listing at 100 sq. in. (0.065 m²) visible lite. max. width 12" (305mm), max. height 33" (838mm)
- **3 HOUR:** Approved listing at 100 sq. in. (0.065 m²) visible lite. max. width 12" (305mm), max. height 33" (838mm)

*Non Temperature Rise Door ** Temperature Rise Door

OTHER THAN DOORS (TRANSOMS, SIDELITES and BORROWED LITES)

- 20/45/60 MINUTE: Approved listing at 3325 sq. in. (2.145 m²) visible lite. max. width 95" (2413mm), max. height 95" (2413mm)
- 90 MINUTE: Approved listing at 2627 sq. in. (1.695 m²) visible lite. max. width 56-1/2" (1435mm), max. height 56-1/2" (1435mm)

IMPACT / SAFETY RATINGS

Meets ANSI Z97.1-2004 U A and CPSC 16CFR1201 (Cat. I and II)

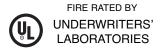
Job Name & Location	Submitted by

MARCH 2016



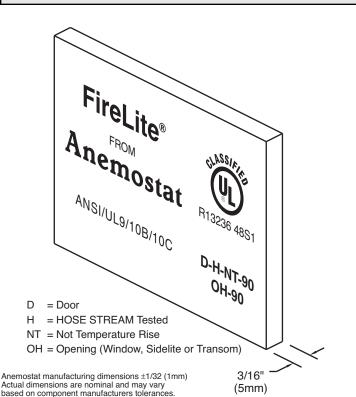
e-mail: door@anemostat.com • website: www.anemostat.com

FireLite® 3/16" (5mm) CLEAR



B.S. or B.S.-EN
British Standard

DETAIL DRAWING



STANDARD PRODUCT FEATURES

- MATERIAL: 3/16" (5 mm) clear FireLite glass (no wire).
- FINISH: Clear available in:

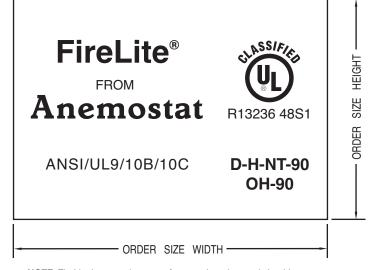
STANDARD (non-polished surfaces) PREMIUM - (polished surfaces) OBSCURE (patterned)

- INSTALLATION: FireLite shall be glazed into the appropriate fire-rated framing with 1/8" (3.2mm) fire-rated glazing tape, (supplied loose) to both sides of glass.
- CLASSIFICATION MARKINGS: Each piece of cut to size Clear FireLite
 is permanently etched with the listing mark of U.L. and W.H.I. in
 accordance with standards set forth by N.F.P.A. 80 revised.
- USES: In applications requiring a fire rating in transoms, walls or borrowed lites and where clear glass clarity is desired, and no safety rating is required. May be lightly sandblasted/etched one side without affecting fire rating.
- IMPORTANT: Interpretation of building and fire codes may vary.
 Consult with the local authority having jurisdiction in your area, to determine appropriate standards.

NON

IMPACT/SAFETY RATED PRODUCT

(Does Not Meet CPSC Cat I, Cat II or ANSI-Z97.1-2004 Impact Standards required by IBC 2003, 2006, and 2009)



NOTE: FireLite is not an impact safety-rated product and should not be specified as such. However we can offer FireLite Plus and FireLite NT which both carry fire and impact safety ratings.

OPTIONAL FEATURES

· SIZES: Customized glass sizes to fit most any shape

FIRE RATINGS (w/ U.L. classification markings) Positive Pressure

Listed by Underwriters Laboratories, Inc., and Warnock Hersey International Inc., Firelite
was tested to fire-rating standards such as ASTM E-163, CAN4 S-104, CAN4 S-106,
CSFM 43.7, NFPA 80 NFPA 257, UBC 43.2, UBC 43.4, UBC 7.2-97, UBC 7.4-97, UL-9,
UL-10B AND UL-10C.

OTHER THAN DOORS (TRANSOMS, SIDELITES and BORROWED LITES)

- 20/45/60 MINUTE: Approved listing at 3325 sq. in. (2.15 m²) visible lite. max. width 95" (2413mm), max. height 95" (2413mm).
- 90 MINUTE: Approved listing at 2627 sq. in. (1.695 m²) visible lite.
 max. width 56 1/2" (1435mm), max. height 56 1/2"(1435mm).

 BS 476.22
 - British

 Timber Doors - 30 / 60 min.
 Steel Doors - 240 min.

 PLEASE NOTE: On visible lite sizes larger than 1296 sq. in. (0.836 m²) on 20/45 min. and 100 sq. in. (0.065 m²) on 60/90/180 min., please consult with your Frame Manufacturer's procedures, for their maximum glass size tested.

Job Name & Location	Submitted by



4958 Stout Dr. #119, San Antonio, TX 78219 PH: 210.662.6300 • FAX: 210.662.2828

e-mail: door@anemostat.com • website: www.anemostat.com

FireSAFE-20™ FireSAFE-30™

British Version

1/4" (6mm) CLEAR

(Fire & Impact/Safety Rated)

FIRE RATED BY:

B.S.-476.22 British Standard

IMPACT/ SAFETY RATED:

CATEGORY

ANSI Z97.1-2004 U A

HEIGHT

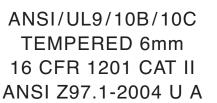
SIZE

ORDER

DETAIL DRAWING



Fire SAFE-20™ Anemostat





48S1 R13236

D-NH-NT-20

ORDER SIZE WIDTH

STANDARD PRODUCT FEATURES

- MATERIAL: 1/4" (6 mm) Specially Tempered Clear.
- **APPROX. VISIBLE TRANSMISSION: 89%**
- **INSTALLATION:** FireSAFE-20 shall be glazed into the appropriate fire rated framing with GT-18, 1/8" (3.2mm) fire rated glazing tape (supplied loose), to both sides of glass.
- CLASSIFICATION MARKINGS: Each piece of FireSAFE-20/30 shall be labeled with the appropriate marking on sizes up to 2584 sq.in. (1.67 m²)
- USES: FireSAFE-20/30 is a 1/4" (6mm) fire-rated and impact safety-rated glazing material. It carries listings for use in doors with a fire rating requirement of 20 minutes (30 minutes - British Standard). (WITHOUT HOSE STREAM TEST).
 - May be lightly sandblasted / etched or beveled on one side without affecting fire rating
- IMPORTANT: Interpretation of building and fire codes may vary. Consult with the local authority having jurisdiction inyour area, to determine appropriate standards.

FIRE RATINGS (with U.L. classification markings) Positive Pressure

Listed and labeled by Underwriters Laboratories, Inc.® Test report numbers for labeled 20 minute fire-rated assemblies include: UL File No. R13236. All above tests performed in accordance with ASTM E-2074, ASTM E-2010, CSFM 43.7, NFPA 252, UBC 43.2, UBC 7.2-97, UBC 7.4-97, UL-9, UL-10B and UL-10C.

DOORS

20 MINUTE: Approved listing at 2584 sq. in. (1.67 m²) visible lite. max. width 34" (864mm), max. height 76" (1930mm). (WITHOUT HOSE STREAM)

BS 476.22 Timber and Steel Doors - 30 min.

FireSAFE-30 requires Ceramic Glazing Tape (CGT)

IMPACT / SAFETY RATINGS

- Meets ANSI Z97.1-2004 U A and CPSC 16CFR1201 (Cat. I and II)
- PLEASE NOTE: On visible lite sizes larger than 1296 sq. in. (0.836 m²) on 20 min., please consult with your Door / Frame Manufacturer's procedures, for their maximum glass size tested.

Job Name & Location	Submitted by



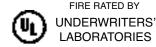
4958 Stout Dr. #119, San Antonio, TX 78219 PH: 210.662.6300 • FAX: 210.662.2828

e-mail: door@anemostat.com • website: www.anemostat.com

FireGlass-20

1/4" (6mm) CLEAR

(Fire & Impact/Safety Rated)



CATEGORY II IMPACT/SAFETY RATED

DETAIL DRAWING



STANDARD PRODUCT FEATURES

- MATERIAL: 1/4" (6 mm) Specially Tempered Clear.
- INSTALLATION: FireGlass-20 shall be glazed into the appropriate fire-rated framing with setting blocks and 1/8" fire-rated glazing tape, (supplied loose) to both sides of glass. Check for clearance around the edges, and adjust setting blocks as needed. Openings must be plumb and square. Allow for a minimum edge clearance of 1/4" (+1/8" / -1/16") and a minimum edge cover of 3/8" (+1/16" / -1/16") Inspect each piece of FireGlass-20 immediately before installation and eliminate any glass with observable edge damage or face imperfections. Place setting blocks, 3" minimum (76mm) at the quarter points.
- CLASSIFICATION MARKINGS: Each piece of FireGlass-20 shall be labeled with the appropriate marking on sizes up to 6,396 sq.in. (4.126 m²)
- USES: FireGlass-20 is a 1/4" (6mm) fire-rated and impact safety-rated glazing material. It carries listings for use in doors, sidelites, transoms and borrowed lites with a fire rating requirement of 20 minutes. (WITHOUT HOSE STREAM TEST). May be lightly sandblasted / etched or beveled on one side without affecting fire rating
- IMPORTANT: Interpretation of building and fire codes may vary.
 Consult with the local authority having jurisdiction in your area, to determine appropriate standards.

Also available as an IGU, contact factory.

FIRE RATINGS (with U.L. classification markings) Positive Pressure

 Listed and labeled by Underwriters Laboratories, Inc.® Test report numbers for labeled 20 minute fire-rated assemblies include: UL File No. R13377. All above tests performed in accordance with ASTM E-152, ASTM E-163, CSFM 43.7, NFPA 252, UBC 43.2, UBC 7.2-97, UBC 7.4-97, UL-9, UL-10B and UL-10C.

DOORS

 20 MINUTE: Approved listing at 3204 sq. in. (2.067 m²) visible lite. max. width 36" (914mm), max. height 89" (2261mm). (WITHOUT HOSE STREAM)

Before specifying Fireglass-20 in any location other than a 20 minute door leaf, please consult with your local Authority Having Jurisdiction.

IMPACT / SAFETY RATINGS

- · Meets ANSI Z97.1 and CPSC 16CFR1201 (Cat. I and II)
- PLEASE NOTE: On visible lite sizes larger than 1296 sq. in. (0.836 m²) on 20 min., please consult with your Door / Frame Manufacturer's procedures, for their maximum glass size tested.

Job Name & Location	Submitted by

FREQUENTLY ASKED QUESTIONS

PILKINGTON PYROSTOP™

4958 Stout Dr. #119, San Antonio, TX 78219 PH: 210.662.6300 • FAX: 210.662.2828

e-mail: door@anemostat.com • website: www.anemostat.com

DETAIL DRAWING

What is it?

Pilkington Pyrostop™ is a multi-laminate fire-resistant glazing material, manufactured by Pilkington for more than 20 years. It offers high impact safety and fire ratings up to 2 hours. In addition to stopping the spread of flames and smoke, Pilkington Pyrostop™ acts as a barrier to the transfer of heat, protecting lives and property.

Why a multi-laminate?

Ordinary glass cannot survive intense heat on its own. Unless you're talking about alternative glazing materials, such as the ceramic FireLite products, fire-rated glass must be "reinforced" in some way to provide fire protection. There are several ways to do this. Glass can be specially tempered, which works to a degree, but tempered glass cannot withstand thermal shock. Wires can be inserted in the glass to hold it in place during a fire, but that raises concerns over impact safety. And wired glass has a less desirable appearance than clear glass.

Pilkington Pyrostop™ achieves a fire rating via a different option. Multiple layers of glass "sandwich" special interlayers. During a fire, the pane facing the fire fractures but is held in place by the interlayer. That interlayer turns to foam, which effectively prevents heat from passing through. As the fire continues to burn, the next layer of glass breaks and the next interlayer turns to foam. This pattern repeats for the duration of the fire.

Why does Pilkington Pyrostop™ vary in thickness?

The thickness of Pilkington Pyrostop™ depends on the fire rating required. A window with a 45 minute rating will be much thinner than a 2 hour fire-rated wall. The longer the time frame, the more layers needed to block the heat.

What does a "barrier-to-heat" mean?

A "barrier-to-heat" product is one that has been tested to the same standard as a solid barrier wall (ASTM E-119). It prevents a fire's radiant heat from transferring through the wall to the space on the other side.

This can be critical in certain areas of a building. For example, in a multi-story office building, there might be the possibility of tenants being trapped in a stairwell for a long period of time during a fire. Since structural fires can quickly exceed 1,500° F (816° C), temperatures could quickly rise to an intolerable level, even if flames do not enter the stairwell.

Similarly, sensitive computer rooms can be protected from damage by barrier-to-heat products. Tests have shown that even with a fire raging on one side of Pilkington Pyrostop $^{\text{TM}}$, a person can safely place their hand on the opposite side of the glass without getting burned.

Some products are being marketed as "significantly reducing radiant heat." However, these products do not meet the required test standard for barrier-to-heat products. If there is a concern about the dangers of high temperatures, make sure the glass you choose has been tested as a fire wall and meets ASTM E-119.

Does Pilkington Pyrostop™ have a tint?

Most multi-laminate products take on a significant amount of color, due to the iron in the glass. Pilkington incorporates a special OptiWhite™ process in all Pyrostop™ products with a rating of 60 minutes or more to eliminate any tint and provide outstanding clarity.

Ordinary multilaminate products have a definite green tint.

Pilkington Pyrostop is clear.

Can it be cut?

As with all glazing that acts as a true fire barrier wall, Pilkington Pyrostop™ cannot be cut in the field.

Other Questions?

Check our Technical Data Sheets, e-mail: door@anemostat.com or call 310-835-7500. We're here to help!



4958 Stout Dr. #119, San Antonio, TX 78219 PH: 210.662.6300 • FAX: 210.662.2828

e-mail: door@anemostat.com • website: www.anemostat.com

Pyrostop®

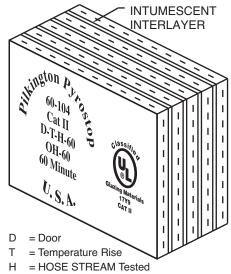
(Fire & Impact/Safety Rated)





CATEGORY II IMPACT/SAFETY RATED ANSI Z97.1 2004 U A

DETAIL DRAWING



AVAILABLE THICKNESSES

3/4" (19mm)

7/8" (23mm)

1-1/16" (27mm)

1-5/16" (33mm)

1-7/16" (37mm)

1-9/16" (40mm) 1-5/8" (41mm)

2-1/8" (54mm)

2-3/16" (56mm)

2-3/8" (60mm)

2-7/16" (62mm)

OH = Opening (Window, Sidelite or Transom)

±8% Tolerance

STANDARD PRODUCT FEATURES


- MATERIAL: Manufactured using multiple layers of float glass laminated with transparent intumescent interlayers.
- r INSTALLATION: Pyrostop shall be glazed vertically into approved fire-rated framing with hard-wood setting blocks located at the quarter points for proper support of the glass. Glaze with closed cell PVC (GT-116 supplied loose) tape or silicone wet seal. Exterior grade Pyrostop shall be glazed with the PVB layer toward the exterior of the building. Setting blocks to be furnished by installer. Openings must be plumb and square. Allow a minimum clearance of 3/16" (5mm) on each edge. Before installation, inspect each piece of Pyrostop and eliminate any glass with observable edge damage or face imperfections. Check for clearance around the edges, and adjust setting blocks as needed. Do not remove protective edge tape. Do not pressure glaze.
- CLASSIFICATION MARKING: Each piece of Pyrostop shall be permanently labeled with the appropriate marking.
- ADDITIONAL PRODUCT FEATURES: Pilkington Pyrostop is a fire-rated and impact/safety-rated glazing material. Pilkington Pyrostop also blocks heat, protecting people and valuables on the non-fire side of the glass where heat transfer might be a concern. It is listed for use in doors, sidelites, transoms, borrowed lites and wall applications with a fire rating of up to 2 hours.

IMPACT / SAFETY RATINGS

Meets ANSI Z97.1 and CPSC 16CFR1201 (Cat. I and II)

SOUND RATINGS with LoPro-STC

- LoPro-STC with Pyrostop 60-101 7/8" (23mm):* STC 41
- TESTED SIZE: 24" X 36" (610 X 914mm) CUTOUT / ASSEMBLY
- TESTED IN ACCORDANCE WITH: ASTM E90-09 and ASTM E2235-04.
 STC measurements determined in accordance with ASTM E413-04.
 Testing conducted at Western Electro Acoustic Laboratory, Santa Clarita, CA.
- * Fire Rated see Glazing Section for ratings and maximum allowable sizes



FIRE RATINGS (with U.L. classification markings) Positive Pressure

Listed with Underwriters Laboratories, File numbers R16644 (doors and windows) and R16132 (walls). Tests performed in accordance with ASTM E-119, CAN/ULC S101, ASTM E2074, ASTM E2010, UL 263, UL 9, UL 10B, UL 10C, CSFM 43.7, NFPA 80, NFPA 251, NFPA 252, NFPA 257, UBC 43.2, UBC 43.4, UBC 7-2, UBC 7-4, CAN4 S-104, CAN4 S-106. Approved for use in New York City; MEA 241-00-M. Approved for use in Los Angeles; LARR 25798.

DOORS - Approved Listing

- 45/60/90 MINUTES: at 3724 sq. in. (2.403 m²)

visible lite. max. width 41-5/8" (1058mm), or max height 89-3/4" (2280mm)

3/4" (19mm) - 45 min. / 40 dB -STC (45-200)

*7/8" (23mm) - 60 min. / 41 dB -STC (60-101) - with LoPro-STC

1-1/16" (27mm) - 60 min. / 44 dB -STC / Level 1 -Bullet Resistance[†] (60-201)

1-5/16" (33mm) - 45 min / 40 dB -STC (45-260)-IGU

*1-7/16" (37mm) - 90 min. / 45 dB -STC (90-102)

1-9/16" (40mm) -120 min. / 46 dB -STC / Level II -Bullet Resistance[†] (120-202)

1-5/8" (41mm) - 60 min. / 44 dB -STC (60-261)-IGU

TRANSOMS and WALLS - Approved Listing

45 MINUTES: at 4500 sq. in.(2.903m²)

max width 95-1/4" (2419mm), or max height 95-1/4" (2419mm)

3/4" (19mm) - 40 dB -STC (45-200)

1-5/16" (33mm) - 40 dB -STC (45-260)-IGU

60 MINUTES: at 5605 sq. in.(3.615m²),

max width 96" (2438mm), or max height 96" (2438mm)

*7/8" (23mm) - 41 dB -STC (60-101)

1-1/16" (27mm) - 44 dB -STC, Level 1 -Bullet Resistance[†] (60-201)

1-5/8" (41mm) - 44 dB -STC, (60-261)-IGU

• 120 MINUTES: at 3724 sq. in. (2.403m²),

max width 111" (2819mm), or max height 111" (2819mm)

1-9/16" (40mm) - 46 dB -STC, Level II -Bullet Resistance[†] (120-202)

2-1/8" (54mm) - 46 dB -STC, Int. (120-104)-IGU, Ext. (120-262)-IGU

2-3/8" (60mm) - 46 dB -STC (120-262)-IGÚ

120 MINUTES: at 3724 sq. in. (2.403m²),

max width 95" (2413mm), or max height 95"(2413mm)

2-3/16" (56mm) - 46 dB -STC, Level II - Bullet Resistance (120-201)-IGU

2-7/16" (62mm) - 46 dB -STC, Level III - Bullet Resistance† (120-201)-IGU

* Interior use only. All other sizes may be used in both interior and exterior applications

†Bullet Resistance (with film) must be specified on order.

- Available up to Level VIII Bullet Resistance in different IGU Make-ups Consult factory
- IMPORTANT: Interpretation of building and fire codes may vary. Consult with the local authority having jurisdiction in your area, to determine appropriate standards.

Job Name & Location	Submitted by



e-mail: door@anemostat.com • website: www.anemostat.com

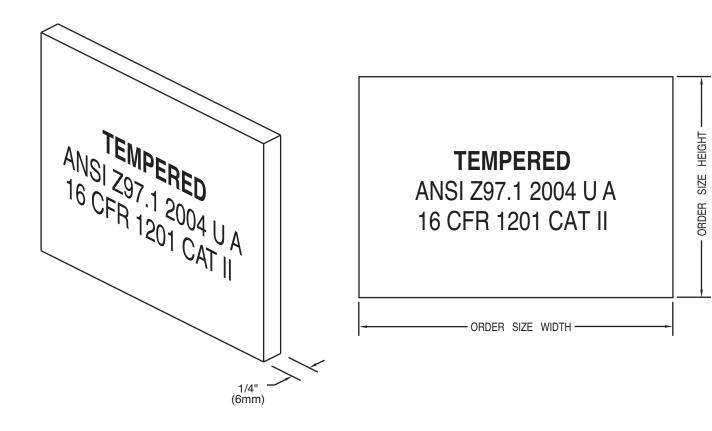
TEMPERED

IMPACT/SAFETY RATED 1/4" (6mm)

NOT FIRE RATED

CATEGORY II IMPACT/SAFETY RATED

DETAIL DRAWING



STANDARD PRODUCT FEATURES

- MATERIAL: 1/4" (6mm) clear Tempered Glass is fully heat treated strengthened glass which is stronger than ordinary float glass.
- INSTALLATION: Tempered Glass shall be glazed into the appropriate framing with 1/8" (3.2mm) glazing tape (supplied loose) to both sides of glass.
- STRENGTH: It has bending and impact strengths which are 3 to 5 times higher than those of annealed glasses of the same thickness.
- THERMAL SHOCK STRENGTH: Is approximately three times as resistant to rapid temperature changes as annealed glass.
- SAFETY: Tempered Glass breaks into small particles upon impact, preventing serious injury, unlike annealed glass which can break into large, sharp pieces.

OPTIONAL FEATURES

- COLORS: Available in Bronze, Gray, Graylite, and Obscure.
- SIZES: Customized shapes to fit almost any shape vision frame.
 CANNOT be cut after manufacturing.

IMPACT / SAFETY RATINGS

 Meets ANSI Z97.1-2004 U A and CPSC 16 CFR 1201 Category II, Impact Test Standard.

CONFORMS TO THE FOLLOWING

- ASTM C1036
- ASTM C1048

Job Name & Location	Submitted by



e-mail: door@anemostat.com • website: www.anemostat.com

Tempered IGU

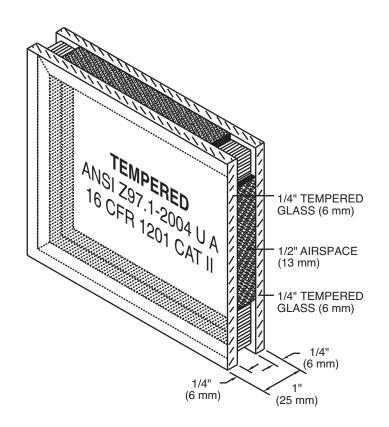
1" (25mm) INSULATED

NOT FIRE RATED



CATEGORY II IMPACT/SAFETY RATED ANSI Z97.1 2004 U A

DETAIL DRAWING



TEMPERED ANSI Z97.1-2004 U A 16 CFR 1201 CAT II ORDER SIZE WIDTH -

STANDARD PRODUCT FEATURES

- MATERIAL: 1/4" (6mm) clear Tempered Glass is fully heat treated strengthened glass which is stronger than ordinary float glass.
- INSTALLATION: Tempered IGU shall be glazed into the appropriate framing with 1/16" (1.6mm) glazing tape (supplied loose) to both sides of glass.
- STRENGTH: It has bending and impact strengths which are 3 to 5 times higher than those of annealed glasses of the same thickness.
- THERMAL SHOCK STRENGTH: Is appoximately three times as resistant to rapid temperature changes as annealed
- SAFETY: Tempered Glass breaks into small particles upon impact, preventing serious injury, unlike annealed glass which can break into large, sharp pieces.
- USES: For applications where energy codes require an insulated unit and for interior applications for special needs such as sound reduction in non-fire rated doors and sidelites.

OPTIONAL FEATURES

- COLORS: Available in Bronze, Gray, Graylite, and Obscure.
- **SIZES:** Customized shapes to fit almost any shape vision frame. CANNOT be cut after manufacturing.

IMPACT / SAFETY RATINGS

Meets ANSI Z97.1-2004 U A and CPSC 16 CFR 1201 Category II, Impact Test Standard.

SOUND RATINGS with LoPro-STC

- **LoPro-STC with Tempered IGU:** STC 35 (Safety Rated Only) **TESTED SIZE:** 24" X 36" CUTOUT / ASSEMBLY
- TESTED IN ACCORDANCE WITH: ASTM E90-09 and ASTM E2235-04. STC measurements determined in accordance with ASTM E413-04. Testing conducted at Western Electro - Acoustic Laboratory, Santa Clarita, CA.

CONFORMS TO THE FOLLOWING

- **ASTM C1036**
- **ASTM C1048**

Job Name & Location	Submitted by



e-mail: door@anemostat.com • website: www.anemostat.com

Laminated IGU

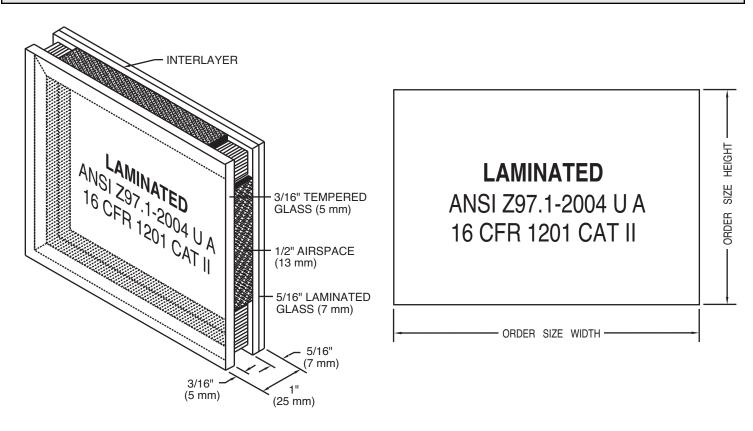
1" (25mm) INSULATED

NOT FIRE RATED



CATEGORY II IMPACT/SAFETY RATED ANSI Z97.1 2004 U A

DETAIL DRAWING



STANDARD PRODUCT FEATURES

- MATERIAL: 3/16" (5mm) clear Tempered Glass is heat treated strengthened glass which is stronger than ordinary float glass. 5/16" (8mm) Laminated Glass is two sheets of glass with an interlayer
- INSTALLATION: Laminated IGU shall be glazed into the appropriate framing with 1/16" (1.6mm) glazing tape (supplied loose) to both sides of glass.
- STRENGTH: It has bending and impact strengths which are 3 to 5 times higher than those of annealed glasses of the same thickness.
- THERMAL SHOCK STRENGTH: Is appoximately three times as resistant to rapid temperature changes as annealed glass.
- SAFETY: Tempered Glass breaks into small particles upon impact, preventing serious injury, unlike annealed glass which can break into large, sharp pieces. When Laminated Glass breaks numerous cracks appear but glass fragments tend to adhere to the interlayer.
- USES: For applications where energy codes require an insulated unit and for interior applications for special needs such as sound reduction in non-fire rated doors and sidelites.

OPTIONAL FEATURES

- COLORS: Available in Bronze, Gray, Graylite, and Obscure.
- SIZES: Customized shapes to fit almost any shape vision frame.
 CANNOT be cut after manufacturing.

IMPACT / SAFETY RATINGS

 Meets ANSI Z97.1-2004 U A and CPSC 16 CFR 1201 Category II, Impact Test Standard.

SOUND RATINGS with LoPro-STC

- LoPro-STC with Laminated IGU: STC 42 (Safety Rated Only)
- TESTED SIZE: 24" X 36" (610 X 914mm) CUTOUT / ASSEMBLY
- TESTED IN ACCORDANCE WITH: ASTM E90-09 and ASTM E2235-04.
 STC measurements determined in accordance with ASTM E413-04.
 Testing conducted at Western Electro Acoustic Laboratory, Santa Clarita, CA.

CONFORMS TO THE FOLLOWING

- ASTM C1036ASTM C1048
- ASTM C1172

Job Name & Location	Submitted by



e-mail: door@anemostat.com • website: www.anemostat.com

X-RAY-S GLASS

Impact/Safety Rated

CATEGORY II IMPACT/SAFETY RATED

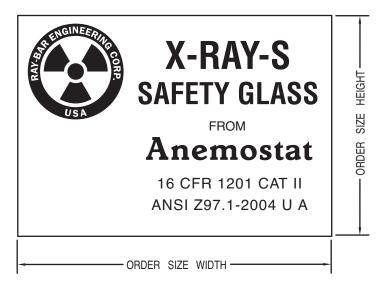
X-RAY GLASS

NON-Impact/Safety Rated

5/16" (8mm) CLEAR Radiation Protective Lead Glass

DETAIL DRAWING





STANDARD PRODUCT FEATURES

- MATERIAL: 5/16" (8mm) X-Ray-S Safety Glass 5/16" (8mm) X-Ray Glass - Non-Safety Rated
- FINISH: Clear with slight yellow hue
- INSTALLATION: By using glazing tape or glazing compound on both sides of glass, sandwiched between a lead lined metal vision frame, or lead lined steel window frame.
- CLASSIFICATION MARKINGS: Each piece of glass is cut to size. 5/16" (8mm)
 X-Ray Safety Glass is permanently marked as meeting ANSI Z97.1 and CPSC
 16 CFR 1201 Cat II requirements for impact resistance.
- USES: In applications requiring up to 2mm lead equivalent for X-Ray protection and impact resistance in a lead lined door or sidelite.
- LEAD EQUIVALENT: Nominal 2.0mm
- LBS, LEAD EQUIVALENT / SQ, FT.: 5.0 +
- · LIGHT TRANSMISSION: 86% +

NOTE: Customer must specify lead shielding equivalent requirement. Calculations for lead shielding requirements should be determined by a health physicist currently recognized by the state in which the project occurs.

OPTIONAL FEATURES

- SIZES: Customized glass sizes to fit most any shape lead lined vision frame.
 Maximum size available is 48" x 96" (1219mm x 2438mm). Higher lead equivalencies are available upon request.
- Also available in a non-safety rated version for use in non-hazardous locations.

FIRE RATINGS (w/ U.L. classification markings) Positive Pressure

Only when utilizing Lead Lined FGS-MS5-FR and FireLite® NT or FireLite® Plus

- 20/45 minute: approved listing at 1296 square inch (0.836 m²) visible lite
- 60/90 minute: approved listing at 100 square inch (0.065 m²) visible lite

IMPACT / SAFETY RATINGS

X-Ray-S (only)

Meets ANSI Z97.1-2004 and CPSC 16CFR-1201.

- Category II - over 9 sq. ft. (0.836 m²)

CODE ACCEPTANCE AND CERTIFICATIONS

- Meets Federal Specification DD-G-451
- Meets NCRP Report #49 and #147

Job Name & Location	Submitted by



e-mail: door@anemostat.com • website: www.anemostat.com

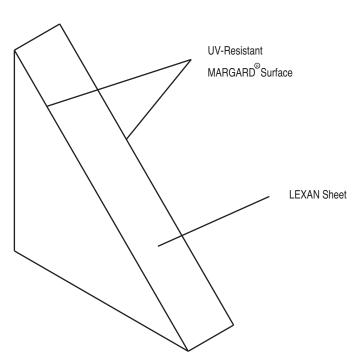
LEXAN® MR10 SHEET

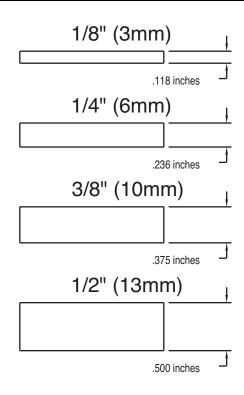
with
MARGARD® Surface UV
and Abrasion Resistant GLAZING

1/8" (3mm), 1/4" (6mm) 3/8" (10mm), 1/2"(13mm)

CATEGORY I & II IMPACT/SAFETY RATED A product of Sabic Innovative Plastics

DETAIL DRAWING





±5% Tolerance

STANDARD PRODUCT FEATURES

- AVAILABLE: in 1/8" (3mm), 1/4" (6mm), 3/8" (10mm), 1/2" (13mm) thickness
- COLORS: Clear, Gray, Graylite and Bronze
- FEATURES: Combines the impact strength of LEXAN polycarbonate sheet with a proprietary Abrasion-UV resistant MARGARD® surface. Defies Graffiti to stick.
- WARRANTY: Backed by a Limited Ten-year warranty against breakage, yellowing, abrasion, loss of light transmission and coating delamination.
- IMPACT RESISTANCE: Virtually unbreakable, LEXAN MR-10 sheet has up to 250 times the impact strength of glass and 30 times that of acrylic
- CLEANING INSTRUCTIONS: Please see Cleaning Instructions for LEXAN, page 22, this section.

CODE COMPLIANCE

- Approved by BOCA, ICBO, and SBCCI Model Building Code Organizations and Dade County for use as an Approved Plastic Material for Light Transmitting Applications. LEXAN MR10 sheet has the highest rating - Class CC-1 Approved Plastic.
- UNDERWRITERS LABORATORIES: LEXAN MR10 sheet is listed as a Burglary-Resisting Glazing Material according to UL Standard 972.
- CPSC: 16 CFR 1201 Category I and II: LEXAN MR10 sheet complies with the Consumer Products Safety Commissions Safety Standard for Architectural Glazing Materials for both Category I and Category II applications.

ABRASION RESISTANCE COMPARISON				
TABER ABRASION	TEST METHOD	Uncoated Polycarbonate	LEXAN MR10 sheet	GLASS
100 Cycles CS10F	ASTM D1044 726 1	35.0	1.0 - 4.0	0.5

® LEXAN and MARGARD are Registered Trademarks of Sabic Innovative Plastics

Job Name & Location	Submitted by



e-mail: door@anemostat.com • website: www.anemostat.com

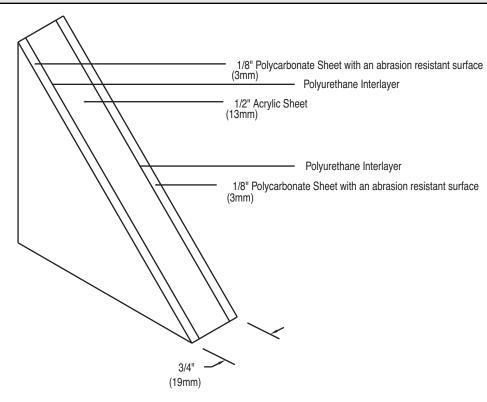
MP-750

LEXGARD® LAMINATE 3/4" (19mm)

BULLET-RESISTANT and FORCED ENTRY SECURITY GLAZING

A product of Lexgard Laminates, LLC

DETAIL DRAWING



±8% Tolerance

STANDARD PRODUCT FEATURES

- Lexgard MP-750 laminate is a three-ply polycarbonate and acrylic laminate primarily developed for security protection.
 Lexgard MP-750 laminate with an abrasion resistant surface, combines dependable ballistics protection and exceptional abrasion resistance.
- Weight: 4.6 lbs. per sq.ft. (2.086 Kg per 0.093 m²)
- Shading Coefficient (calculated): 1.04 clear
- U-Factor: .71
- % Light Transmission: 87 clear (Average Gardner Value)
- Available Colors: Clear, Bronze, Gray
- Virtually Unbreakable
- CLEANING INSTRUCTIONS: Please see Cleaning Instructions for LEXAN, page 22, this section.
- Conforms with ICBO, BOCA and SBCC1 model building codes as an approved light transmitting plastic with a C2 (CC-2) flammability performance level.

® LEXGARD is a Registered Trademark of Lexgard Laminates, LLC

BALLISTICS and FORCED ENTRY RATINGS

- Complies with the requirement of H.P. White-TP-0500.00 for: Level B - Ballistic material (9mm) handgun; Level I - Forced-entry material.
- Complies with the requirements of ASTM F1233-93 for .38 super bullet resistance protection.
- Recognized by Underwriters Laboratories as providing Level 1 (9mm) Small Arms handgun protection per UL Standard 752.

GLAZING INFORMATION

Structural security metal framing is suggested and where applicable rated to the appropriate bullet resistant level. A minimum edge engagement of one (1) inch (25mm) is recommended with allowances for material expansion. (Larger lites may require deeper engagements.) The use of compatible sealant or gasket material is recommended, with flexible material on both sides of the laminate. Do not use PVC gasket material. Do not use setting blocks made from PVC, EPDM, or neoprene rubber materials. Santoprene rubber should be suggested. If these other rubber products are required, a protective barrier material should be used between the rubber setting block and the LEXGARD® sheet edge.

^{*} Santoprene is a registered trademark of Exxon Mobil Corporation

Job Name & Location	Submitted by



e-mail: door@anemostat.com • website: www.anemostat.com

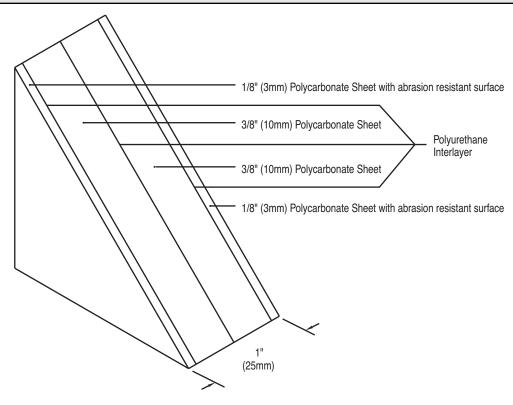
MP-1000

LEXGARD® LAMINATE 1" (25mm)

BULLET-RESISTANT and FORCED ENTRY SECURITY GLAZING

A product of Lexgard Laminates, LLC

DETAIL DRAWING



±5% Tolerance

STANDARD PRODUCT FEATURES

- Lexgard MP-1000 laminate is a four-ply polycarbonate laminate primarily developed for Security protection. Lexgard MP-1000 laminate with an abrasion resistant surface combines dependable protection and exceptional abrasion resistance.
- Weight: 6.4 lbs. per sq.ft. (2.903 Kg per 0.093 m²)
- Shading Coefficient (calculated): .93 clear
- U-Factor: .62
- % Light Transmission: 72 clear (Average Gardner Value)
- Available Colors: Clear, Bronze, Gray
- Virtually Unbreakable
- CLEANING INSTRUCTIONS: Please see Cleaning Instructions for LEXAN, page 22, this section.

® LEXGARD is a Registered Trademark of Lexgard Laminates, LLC

BALLISTICS and FORCED ENTRY RATINGS

- Complies with the requirement of H.P. White-TP-0500.00 for: Level B - Ballistic material (9 mm) handgun; Level V (step 42) - Forced-entry material.
- Complies with ASTM F1233-08 .38 super, bullet resistant protection Class V (step 41) - Forced-Entry Protection. Contraband Class II (Step 11)
- Recognized by Underwriters Laboratories as providing Level 2 (.357 Magnum) handgun protection per UL Standard 752.
- Conforms with ICBO, BOCA and SBCC1 model building codes as an approved light transmitting plastic with a C1 (CC-1) flammability performance level.

GLAZING INFORMATION

Structural security metal framing is suggested and where applicable rated to the appropriate bullet resistant level. A minimum edge engagement of one (1) inch (25mm) is recommended with allowances for material expansion. (Larger lites may require deeper engagements.) The use of compatible sealant or gasket material is recommended, with flexible material on both sides of the laminate. Do not use PVC gasket material. Do not use setting blocks made from PVC, EPDM, or neoprene rubber materials. Santoprene rubber should be suggested. If these other rubber products are required, a protective barrier material should be used between the rubber setting block and the LEXGARD® sheet edge.

* Santoprene is a registered trademark of Exxon Mobil Corporation

Job Name & Location	Submitted by



e-mail: door@anemostat.com • website: www.anemostat.com

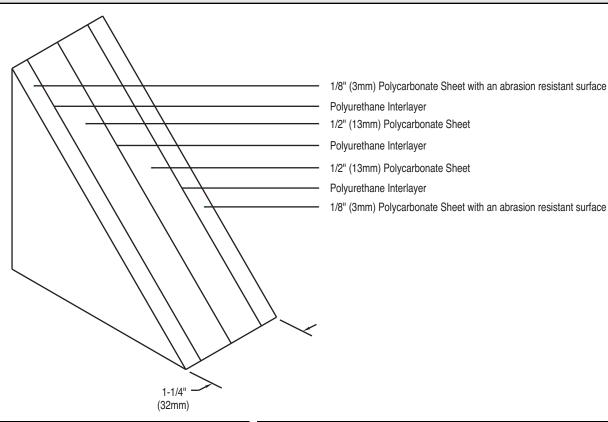
SP-1250

LEXGARD® LAMINATE 1-1/4" (32mm)

BULLET-RESISTANT and FORCED ENTRY SECURITY GLAZING

A product of Lexgard Laminates, LLC

DETAIL DRAWING



STANDARD PRODUCT FEATURES

- Lexgard SP-1250 laminate is a four-ply polycarbonate laminate primarily developed for Security protection. Lexgard SP-1250 laminate with an abrasion resistant surface combines dependable protection and exceptional abrasion resistance.
- Weight: 7.7 lbs. per sq.ft. (3.493 Kg per 0.093 m²)
- Shading Coefficient (calculated): .90 clear
- U-Factor: .56

+5% Tolerance

- % Light Transmission: 67 clear (Average Gardner Value)
- · Available Colors: Clear, Bronze, Gray
- Virtually Unbreakable
- CLEANING INSTRUCTIONS: Please see Cleaning Instructions for LEXAN, page 22, this section.

® LEXGARD is a Registered Trademark of Lexgard Laminates, LLC

BALLISTIC and FORCED ENTRY RATINGS

- Complies with the requirement of H.P. White-TP-0500.00 for: Level C - Ballistic material (.44 Magnum) handgun; Level V (step 54) - Forced-entry material.
- Complies with ASTM F1233-08 (.44 Magnum) bullet resisting protection Class V (step 41) - Forced-Entry Protection. Contraband Class III (step 20)
- Recognized by Underwriters Laboratories as providing Level 3 (.44 Magnum) handgun protection per UL Standard 752.
- Conforms with ICBO, BOCA and SBCC1 model building codes as an approved light transmitting plastic with a C1 (CC-1) flammability performance level.

GLAZING INFORMATION

Structural security metal framing is suggested and where applicable rated to the appropriate bullet resistant level. A minimum edge engagement of one (1) inch (25mm) is recommended with allowances for material expansion. (Larger lites may require deeper engagements.) The use of compatible sealant or gasket material is recommended, with flexible material on both sides of the laminate. Do not use PVC gasket material. Do not use setting blocks made from PVC, EPDM, or neoprene rubber materials. Santoprene rubber should be suggested. If these other rubber products are required, a protective barrier material should be used between the rubber setting block and the LEXGARD® sheet edge.

 * Santoprene is a registered trademark of Exxon Mobil Corporation

Job Name & Location	Submitted by



e-mail: door@anemostat.com • website: www.anemostat.com

CLEANING INSTRUCTIONS FOR

LEXAN® LEXGARD LAMINATES

DETAIL DRAWING

Cleaning Instructions

When LEXAN sheet is first installed, glazing compound and masking paper adhesives can be easily removed by applying naphtha (VM&P) or kerosene with a soft cloth, followed immediately with a thorough soap and water cleaning. DO NOT USE GASOLINE. Adherence to regular and proper cleaning procedures is recommended to preserve appearance.

LEXAN and LEXGARD Sheet Cleaning Instructions

Because of this material's highly mar- and UV-resistant coating, avoid the use of abrasive cleaners and/or cleaning implements that may mar or gouge the coating.

Graffiti Removal for LEXAN MR10 Sheet

- Butyl cellosolve works well for the removal of paints, marking pen inks, lipstick, etc.
- Masking tape, adhesive tape or lint removal tools work well for lifting off old, weathered paints.
- To remove labels, stickers, etc., the use of kerosene or VM&P naphtha is generally effective. When the solvent will not penetrate sticker material, apply heat (hair dryer) to soften the adhesive and promote removal. GASOLINE SHOULD NOT BE USED.

Job Site Precautions

New construction and renovations frequently require that the glazing and surrounding sash and wall finish be cleaned of any excess mortar, paint, sealant, primers or other construction compounds. Only recommended cleaners should be used to clean LEXAN sheet. Contact with harsh solvents such as methyl ethyl ketone (MEK) or muriatic acid can result in surface degradation and possible crazing of LEXAN sheet.

Washing to Minimize Scratching

Wash LEXAN sheet and LEXGARD® laminates with a mild soap or detergent (e.g., Formula 409¹ Household Cleaner) and lukewarm water, using a clean sponge or a soft cloth. Rinse well with clean water. Dry thoroughly with a chamois or moist cellulose sponge to prevent water spots.

Fresh paint splashes, grease and smeared glazing compounds can be removed easily before drying by rubbing lightly with a good grade of VM&P naphtha, isopropyl alcohol or butyl cellosolve (2-butoxy ethanol). Do not use butyl cellosolve in direct sunlight.

Afterward, a warm final wash should be made, using a mild soap or detergent solution and ending with a thorough rinsing with clean water.

Minimizing Hairline Scratches

Scratches and minor abrasions can be minimized by using a mild automobile polish. Three such products that tend to polish and fill scratches are Johnson Paste Wax, Novus Plastic Polish #1 and #2, Novus Inc., Minneapolis, MN, Mirror Glaze plastic polish (M.G.M10), Mirror Bright Polish Co., Pasadena, CA. It is suggested that a test be made on a sample of LEXAN sheet with the product selected and that the polish manufacturer's instructions be followed.

The following cleaning agents have been deemed compatible with LEXAN sheet and LEXGARD laminates. The manufacturer's recommendations and instructions should be followed.

- Formula409
- Freon T.F.
- Jov²
- Palmolive Liquid³
- Top Job²
- VM&P grade naphtha
- Windex with Ammonia D¹
- Registered Trademark of Texize, Division of Norton Norwich Products, Inc.
- ² Registered Trademark of Procter & Gamble.
- ³ Registered Trademark of Colgate Palmolive.
- A Registered Trademark of the Drackett Products Company.

Some important "Don'ts"

- DO NOT use abrasive or highly alkaline cleaners on LEXAN sheet products.
- Never scrape LEXAN sheet products with squeegees, razor blades or other sharp instruments.
- Benzene, gasoline, acetone, or carbon tetrachloride should never be used on LEXAN sheet products.
- DO NOT clean LEXAN sheet products in hot sun or at elevated temperatures.
- ® LEXAN and MARGARD are Registered Trademarks of Sabic Innovative Plastics
- ® LEXGARD is a Registered Trademark of Lexgard Laminates, LLC



4958 Stout Dr. #119, San Antonio, TX 78219 PH: 210.662.6300 • FAX: 210.662.2828

e-mail: door@anemostat.com • website: www.anemostat.com

GLAZING TAPE

(1/32", 1/16", 1/8", 1/4")

CLOSED CELL FOAM SEALANT



FIRE RATINGS

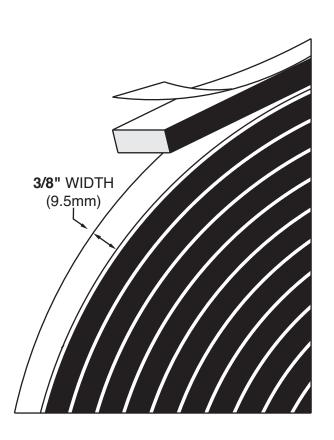


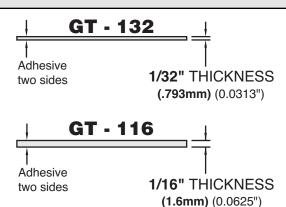
UNDERWRITERS'
LABORATORIES

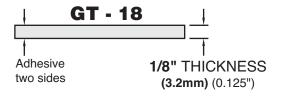
WARNOCK HERSEY

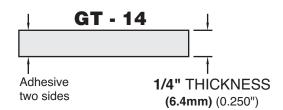
EN-1634 European Standard **B.S.-476.22** British Standard

DETAIL DRAWING









SIZES ARE NOT TO SCALE

STANDARD PRODUCT FEATURES

- MATERIAL: Closed Cell Polyvinyl Chloride Foam Tape with pressure sensitive adhesive on two sides, protected with a paper or polyethylene liner.
- COLOR: Black.
- WIDTH: 3/8" (10 mm) wide (all sizes).
- INSTALLATION: Peel off from roll and place exposed adhesive side directly on to clean surface of vision frame or glass to be glazed. Do not remove liner until sealant is in proper position.
- USES: Excellent for glazing joints with high movement.
 Exceeds the requirements of AAMA 810.1 specification.
- NOTE: Material should be stored at 70°F (21°C), 50% relative humidity. Minimum recommended application temperature is 45°F (7°C).

OPTIONAL FEATURES

THICKNESS: 1/32" (0.0313") -3/8" width x 200 LFt (60.98 m) per roll.
 1/16" (0.0625") -3/8" width x 200 LFt (60.98 m) per roll.
 1/8" (0.125") -3/8" width x 100 LFt (30.49 m) per roll.
 1/4" (0.250") -3/8" width x 50 LFt (15.24 m) per roll.

FIRE RATINGS (w/ U.L. & W.H.I. classification markings) Positive Pressure

 20/45/60/90/180 MINUTE: When used in a fire rated door component assembly.

BS 476.22 British Standard

Timber Doors - 30 min. Steel Doors - 1 hour.

EN-1634

30/60 min. integrity and insulation - Indicative Testing

European Std

IMPORTANT: Because Anemostat can not anticipate or control every potential
application, we strongly recommend testing of this product under
individual application conditions/use prior to use. The product
contains plasticizer which may adversely affect some plastics.

Job Name & Location	Submitted by